

COMPUTER VISION PORTFOLIO

















INTRODUCTION 3	EMBEDDED VISION	27
	Basler Embedded Vision Kits	28
LEARN MORE ABOUT BASLER 4	Basler dart	30
About Basler4		
Basler Core Values5	CAMERAS FOR MEDICAL & LIFE SCIENCES	32
BASLER'S VISION COMPONENTS 6	Basler MED ace	32
	Basler MED Feature Sets in Brief	•
BASLER SOFTWARE 8	Basler PowerPack for Microscopy	35
Basler pylon Camera Software Suite8	3D CAMERAS	36
basier pylon Camera Software Suite	3D CAMERAS	30
AREA SCAN CAMERAS 10	PACLED LENGES	70
Basler ace 2	BASLER LENSES	38
Basler ace		
Basler boost20	BASLER LIGHTING	40
Basler beat22		
Basler pulse23	FRAME GRABBERS AND	
Basler scout	VISUAL APPLETS	42
LINE SCAN CAMERAS 25	BASLER WORLDWIDE	44
Basler racer		
	NOTES	46
NETWORK CAMERAS 26	NOTES	- 4 0
Basler IP Fixed Box		



Welcome to the Basler Product World

This brochure gives you a comprehensive overview of all our imaging components for your vision application. Whether you are looking for information about our camera series, lenses, frame grabbers, software, embedded vision solutions, or other vision components you will find it here. In addition to the "hard facts" - namely the most important product highlights and specifications - find out what makes Basler and our products special.

We have one of the largest product ranges in the industry with the right products for almost any application. Our worldwide sales organization is available to help you make the right choice. Contact our team and together we will find the right imaging components for your individual vision application.

baslerweb.com/sales

Our Online Tools

In addition to our strong sales team, we offer comprehensive tools to assist you in your research and decision-making process for suitable components for your vision system.

baslerweb.com/tools

One of these tools is the Vision System Configurator which supports you by configuring the matching image acquisition components for your vision system. Go step by step and select cameras, lenses, power and data cables as well as other accessories: baslerweb.com/vision-system-configurator

How to Read Our Camera Model Names

AC	A	2040	180	K	M	NIR
Model	Туре	Resolution	Frame Rate	Interface	Color	Spectrum
a2 = ace 2 ac = ace	A = Area scan L = Line scan	Horizontal pixels	Number of frames per second (fps)	k = CL c = CoaXPress	m = mono c = color	NIR = Near Infrared
be = Basler beat	L - Line scan	pixeis	at full AOI	g = GigE	C - C0101	Product Line
bo = boost				u = USB 3.0		BAS = Basic
da = dart pu = pulse				m = BCON for MIPI I = BCON for LVDS		PRO = Pro
ra = racer						ISP
sc = scout						I = Internal ISP for MIPI cameras

Specifications are subject to change without notice.

Latest specifications and availability can be found on our website baslerweb.com/products.

Please visit baslerweb.com/manuals for the detailed camera User's Manual and baslerweb.com/thirdparty for information on third party software.

Keys

New:
 Coming soon: Preliminary: Prel

About Basler

Basler is a leading international manufacturer of imaging components for computer vision applications such as cameras, lenses, frame grabbers, software as well as embedded vision solutions, customized products and consulting services. The products are used in a variety of computer vision markets, including factory automation, medical, traffic, logistics, retail, and robotics. Founded in 1988, the Basler Group employs approximately 800 people at its headquarters in Ahrensburg and other locations in Europe, Asia and North America.



Markets We Focus on

Factory Automation



Medical & Life Sciences



Logistics



ITS



Retail



Management Board

Arndt Bake

CMO

We firmly believe that advances in vision technology improve the quality of our lives. Because of this, we give technology the power of sight.







Hardy Mehl CFO/COO



John P. Jennings CCO

Basler Core Values

When working with Basler, you can rely on our core values









FORGET THE **PROBLEM** SEE THE SOLUTION.

DISCOVER THE FULL SPECTRUM OF BASLER VISION SOLUTIONS.





Seeing the solution can be challenging at times. Let us assist you in discovering the right setup for your application. With our extensive know-how and customer orientation, our vision experts will find the best solution for your imaging requirements. The Basler team supports and advises you in choosing perfectly harmonized components, be it cameras, lenses, framegrabbers, lighting, or processing boards. In addition we help you in dealing with more complex issues such as customer-specific product adaptations, consulting services, concept studies, or designing an embedded vision solution. This broad knowledge makes Basler the most trusted brand in the field of machine vision and one of the leading computer vision experts.

BASLER'S VISION COMPONENTS

Basler's Components Enhance Your Vision

An image processing system needs more than just a camera. Only a lens, light source, reliable data transfer and additional components such as frame grabbers, trigger cables, PC cards and power supplies turn a vision system into a functioning unit. High standards must be met in terms of quality, reliability and long-term availability with a good price/benefit ratio.

Basler offers a large selection of vision components that match each other perfectly. Carefully selecting compatible and reliable components for our portfolio is our top priority, as we strive to provide the right needs-oriented setup for complex, efficient systems as well as for cost-effective solutions.

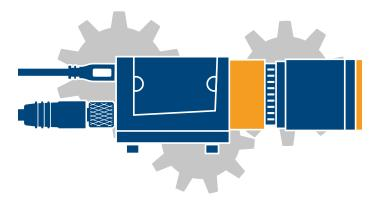
As a leader in technology, Basler is substantially involved in the development of new standards and offers all of the necessary, perfectly matched vision components from one source. As a result, our customers benefit from the superior reliability of their entire vision system.




Need Help Selecting the Right Vision Components for Your Application?

Select compatible components for your vision system with the help of our Vision System Configurator: baslerweb.com/vision-system-configurator

Step by step you can pick cameras, lenses, power and data cables as well as other accessories. We ensure that the selected components fit together.



Typical set-up of a camera system





Basler's Vision Components - Benefits at a Glance

Cost savings

- In-house developments or developments in cooperation with other companies
- Needs-oriented products
- Complexity reduction thanks to perfectly harmonized components
- One-stop shopping
- Single point of contact (spoc)
- Long-term availability

High reliability

- Matching, certified and tested vision components
- Regular function and interoperability tests
- Provision of all required certifications

Good delivery times & long-term availability


- In-house logistics
- Same deliverability for camera and compatible accessories
- Spare parts supply throughout the entire lifecycle

Easy system setup & simple integration

- Broad and harmonized product portfolio
- Time-saving tools to configure and select components
- Professional consulting before and after the buying decision

For more information, please visit baslerweb.com/vision-components





Basler pylon Camera Software Suite

Easy and stable connection of your vision applications with Basler cameras requires the right software in place. The Basler pylon Camera Software Suite consists of reliable, certified drivers for all kinds of camera interfaces, a powerful and easy programming interface, and a comprehensive set of tools for camera set-up.

Highlights

- Easy connecting of Basler cameras via GenTL standard
- Productivity and fast results with pylon SDKs
- Stable, certified drivers for Windows, Linux, macOS
- Rich choice of supported interfaces
- Powerful tools for camera set-up

For more information, please visit baslerweb.com/pylon

See the pylon highlights in our video:



CONNECT Easy link to Basler cameras

Many ways to connect - With pylon you can connect your application in a standardized way via a pylon GenTL producer, or by writing your own code

using one of the pylon APIs. With the pylon APIs, developers can either use convenient universal functions that encapsulate the GenICam standard, or use functions for access directly via GenICam.

GenICam and GenTL - Complex details of these standards are encapsulated by the pylon APIs.

Rich choice of supported interfaces - pylon allows connecting your cameras via USB3, GigE Vision, CoaxPress, Camera Link and others. If your application connects via one of the pylon APIs, switching from one interface to another becomes possible with minimal code changes.



CONFIGURE Powerful tools for camera set-up

Get the best possible image – pylon provides you with a rich set of powerful tools for getting the best image out of your Basler camera, such as Vignetting

Correction, Sharpness Indicator, Bandwidth Manager and many more.

Fast access to product documentation - The pylon Viewer allows easiest centralized access to comprehensive camera feature documentation, including code samples.

Use the tools in your language – pylon tools can be used in English, Chinese, Japanese and Korean language.

Integrated camera emulator – pylon comes with a camera emulation that allows testing multi-camera connectivity without having to connect any camera.

	PYLON FOR WINDOWS	PYLON FOR LINUX X86	PYLON FOR LINUX ARM	PYLON FOR MACOS
Platform				
Supported OS Version	7 SP1, 8.1, 10	Ubuntu 16.04, CentOS 8.0-1905	Ubuntu 16.04	10.13, 10.14, 10.15
Configuration Tools				
pylon Viewer	•	•	•	•
pylon IP Configurator	•	•	•	•
pylon USB Configurator	•			
pylon Camera Link Configurator	•			
Firmware Updater	•	•	•	
Color Calibrator for MED ace cameras	•	•	•	•
MPEG-4 Video Recording	•	•	•	
Application Development				
C++ API	•	•	•	•
VB.Net / C# API	•			
C API	•	•	•	
GenTL				
USB3 Vision	•	•	•	•
GigE Vision	•	•	•	•
CoaXPress 2.0	•	• (64 bit)		
BCON for MIPI			• (64 bit)	
Interface Driver				
CoaXPress 2.0 Driver	•	• (64 bit)		
GigE Vision Driver	•	•	•	•
USB3 Vision Driver	•	•	•	•
Camera Link Driver	•			
BCON for LVDS Driver		•	•	
BCON for MIPI Driver			• (64 bit)	
Direct Show Driver (U3V, GEV)	•			
TWAIN Driver (U3V, GEV)	•			



DEVELOP High productivity and fast results

80% time savings - Studies show that developers using a pylon API finished tasks in only 20% or less of the time that they needed to complete the same

tasks with other comparable APIs.

Easy to learn - With the easy-to-learn pylon APIs and context-related developer documentation, even new employees can become productive right away.

Faster results - The simple structure of the pylon APIs leads to fast development results, leaving the developers more time for other things.

Simple deployment - pylon's copy deployment concept allows installing all necessary pylon components used for your application just by simple file copies.



Stable operation on all platforms

Certified drivers, reliable performance

- Tried and used thousands of times, certified, and the performance speak for the stability of the pylon drivers,

which have been optimized continuously for many years.

Real-time performance - In comparison studies, pylon demonstrated an outstanding performance with regard to latency and jitter, making pylon suitable for stable image aquisition even in real-time applications.

Platform-independent - With the pylon APIs, the target platform of the developed application doesn't play any role. It's very easy to switch from a Windows environment to a Linux ARM environment without major code changes. This makes pylon perfectly suitable for the development of embedded systems.

EVEN THE BEST CAN GET BETTER. ACE 2. ENGINEERED FOR YOU.

Basler ace 2

One camera series, two product lines. Always the right choice!

Welcome to the next ace generation! With its optimized hardware design, the latest CMOS sensor technology and Basler's unique Beyond features, the ace 2 addresses both: rising customer needs for cost-effective solutions for standard applications, and increased performance requirements.

Tailored to fulfil the individual tasks of your vision system, the two product lines - ace 2 Basic and ace 2 Pro - ensure higher frame rates, reduced data volumes and superior image quality. And the best part is: you only pay for what you really need. Engineered for you. ace 2.

Highlights

- Two product lines: ace 2 Basic and ace 2 Pro - tailored to different vision needs
- Including unique value-add features from Basler like Compression Beyond, Pixel Beyond and PGI
- Fast and cost-effective software integration
- Resolutions up to 24 MP

For more information, please visit baslerweb.com/ace2



Unique Features from Basler

Besides the popular PGI feature set the ace 2 Pro cameras also include Basler's new Beyond features which are especially characterized by the fact that their functionality is unique in the market and often even patented or patent-pending.



COMPRESSION BEYOND

This feature allows you to significantly expand the GigE bandwidth of your ace 2 Pro. Lossless compression enables faster frame rates and therefore higher throughput. To find the optimal bal-

ance between image size and image quality for your application, you can individually adjust the compression factor and also choose an even stronger, but then lossy compression.

More information: baslerweb.com/compression-beyond




PIXEL BEYOND

With this feature you can change pixel sizes yourself and simulate certain sensor characteristics, such as those of discontinued sensors for example, which allows for an uncomplicated redesign.

Based on a novel interpolation method developed by Basler, Pixel Beyond overcomes the limits of conventional binning by allowing the use of decimal numbers in addition to integer factors. This results in significantly more flexibility.

More information: baslerweb.com/pixel-beyond





ace 2 Basic

Basler's proven reliability with extensive Computer Vision feature set for standard Machine Vision applications.

Highlights:

- Optimized hardware meets state-of-the-art CMOS sensor technology from Sony
- Powerful Computer Vision feature set
- Unbeatable price/performance ratio for standard vision applications

ace 2 Pro

All the benefits of the ace 2 Basic plus PGI feature set plus new, unique Beyond features from Basler for maximum performance.

Highlights:

- Compression Beyond for higher bandwidth on GigE using lossless compression
- Pixel Beyond for uncomplicated sensor redesign through individual adjustment of pixel size and sensor characteristics
- Popular PGI feature set from Basler included
- Excellent price/performance ratio for more demanding vision applications





Watch our simpleshow video to learn all about the benefits of the ace 2 camera series and Basler's Beyond features.







ace 2 Basic

ace 2 Pro

BASLER ACE 2 USB	
Product Group Specifications	
Interface	USB 3.0
Housing Size [L×W×H]	42.8 mm×29 mm×29 mm
Housing Temperature during operation	ace 2 Basic: -10°C - 60°C ace 2 Pro: 0°C - 50°C
Typical Weight	85 g
Lens Mount	C-mount
Power Supply	Via USB 3.0 interface
Digital I/o	1 opto-isolated input + 2 GPIO
Synchronization	Via hardware trigger, via software trigger, or free-run
Exposure Control	Via hardware trigger or programmable via the camera API
Conformity	CE, RoHS, GenlCam, USB3 Vision, IP30, UL ¹ , FCC, KC ²
Driver	Basler pylon Camera Software Suite or 3rd party USB3 Vision Software
Operating System	Windows, Linux, macOS

 $^{^{\}rm 1}\,\mbox{In}$ preparation for ace 2 models featuring IMX540, IMX541 and IMX542 sensors.

² Only for selected models, please refer to our website *baslerweb.com/ace2* for detailed information.

	CAMERA MODEL	SENSOR	RESOLUTION [H×VPIXELS]	RESOLUTION [MP]	SENSOR TYPE	SHUTTER	FRAME RATE [FPS]	PIXEL SIZE [µm²]	OPTICAL SIZE
	Basler ace 2 Basic								
	a2A1920-160um/ucBAS	IMX392	1920×1200	2.3 MP	CMOS	Global	160	3.45×3.45	1/2.3"
	a2A2590-60um/ucBAS	IMX334ROI	2592×1944	5 MP	CMOS	Rolling	60	2.0×2.0	1/2.8"
	a2A3840-45um/ucBAS	IMX334	3840×2160	8.3 MP	CMOS	Rolling	45	2.0×2.0	1/1.8"
(acA5320-23um/ucBAS	IMX542	5320×3032	16.1 MP	CMOS	Global	23	2.74×2.74	1.1"
(a2A4504-18um/ucBAS	IMX541	4504×4504	20.2 MP	CMOS	Global	18	2.74×2.74	1.1"
(a2A5328-15um/ucBAS	IMX540	5328×4608	24.4 MP	CMOS	Global	15	2.74×2.74	1.2"
	Basier ace 2 Pro								
	a2A1920-160um/ucPRO	IMX392	1920×1200	2.3 MP	CMOS	Global	160¹	3.45 × 3.45	1/2.3"
	a2A2590-60um/ucPRO	IMX334ROI	2592×1944	5 MP	CMOS	Rolling	60	2.0×2.0	1/2.8"
	a2A3840-45um/ucPRO	IMX334	3840×2160	8.3 MP	CMOS	Rolling	45	2.0×2.0	1/1.8"
(a2A5320-23um/ucPRO	IMX542	5320×3032	16.1 MP	CMOS	Global	23	2.74×2.74	1.1"
(a2A4504-18um/ucPRO	IMX541	4504×4504	20.2 MP	CMOS	Global	18	2.74×2.74	1.1"
(a2A5328-15um/ucPRO	IMX540	5328×4608	24.4 MP	CMOS	Global	15	2.74×2.74	1.2"

 $^{^1 \} Higher frame \ rates \ possible \ with \ Compression \ Beyond. \ Please \ refer \ to \ our \ website \ \textit{baslerweb.com/ace2} \ for \ detailed \ information.$







ace 2 Basic

ace 2 Pro

BASLER ACE 2 GIGE	
Product Group Specifications	
Interface	Fast Ethernet (100 Mbit/s) or GigE (1000 Mbit/s)
Housing Size [L×W×H]	55.5 mm×29 mm×29 mm
Housing Temperature during operation	ace 2 Basic: -10°C - 60°C ace 2 Pro: 0°C - 50°C
Typical Weight	100 g
Lens Mount	C-mount
Power Supply	Power over Ethernet (IEEE 802.3af) or 12-24 VDC (+/- 10%)
Digital I/o	1 opto-isolated input + 2 GPIO
Synchronization	Via hardware trigger, via software trigger, or free-run
Exposure Control	Via hardware trigger or programmable via the camera API
Conformity	CE, RoHS, GenlCam, GigE Vision 2.0, IP30, UL ¹ , FCC, KC ²
Driver	Basler pylon Camera Software Suite or 3rd party GigE Vision Software
Operating System	Windows, Linux, macOS

 $^{^{1}}$ In preparation for ace 2 Pro GigE models featuring IMX540, IMX541 and IMX542 sensors.

² Only for selected models, please refer to our website *baslerweb.com/ace2* for detailed information.

	CAMERA MODEL	SENSOR	RESOLUTION [H×VPIXELS]	RESOLUTION [MP]	SENSOR TYPE	SHUTTER	FRAME RATE [FPS]	PIXEL SIZE [μm²]	OPTICAL SIZE
	Basler ace 2 Basic								
	a2A1920-51gm/gcBAS	IMX392	1920×1200	2.3 MP	CMOS	Global	51	3.45×3.45	1/2.3"
	a2A2590-22gm/gcBAS	IMX334ROI	2592×1944	5 MP	CMOS	Rolling	22	2.0×2.0	1/2.8"
	a2A3840-13gm/gcBAS	IMX334	3840×2160	8.3 MP	CMOS	Rolling	13	2.0×2.0	1/1.8"
0	acA5320-7gm/gcBAS	IMX542	5320×3032	16.1 MP	CMOS	Global	7	2.74×2.74	1.1"
(a2A4504-5gm/gcBAS	IMX541	4504×4504	20.2 MP	CMOS	Global	5	2.74×2.74	1.1"
(a2A5328-4gm/gcBAS	IMX540	5328×4608	24.4 MP	CMOS	Global	4	2.74×2.74	1.2"
	Basler ace 2 Pro								
	a2A1920-51gm/gcPRO	IMX392	1920×1200	2.3 MP	CMOS	Global	51 ¹	3.45×3.45	1/2.3"
	a2A2590-22gm/gcPRO	IMX334ROI	2592×1944	5 MP	CMOS	Rolling	22 ¹	2.0×2.0	1/2.8"
	a2A3840-13gm/gcPRO	IMX334	3840 × 2160	8.3 MP	CMOS	Rolling	13 ¹	2.0×2.0	1/1.8"
0	a2A5320-7gm/gcPRO	IMX542	5320×3032	16.1 MP	CMOS	Global	71	2.74×2.74	1.1"
()	a2A4504-5gm/gcPRO	IMX541	4504×4504	20.2 MP	CMOS	Global	5 ¹	2.74×2.74	1.1"
()	a2A5238-4gm/gcPRO	IMX540	5328×4608	24.4 MP	CMOS	Global	41	2.74×2.74	1.2"

 $^{^1 \, \}text{Higher frame rates possible with Compression Beyond. Please refer to our website } \textit{baslerweb.com/ace2} \, \text{for detailed information.}$

Basler ace

Small, affordable and highly productive

High quality and performance, low list prices from 199 € and small cases with 29 mm×29 mm as well as 30×40 mm footprints: This combination makes the ace one of the top-selling cameras, with thousands of satisfied customers. With more than 130 models, the ace series is the largest camera series in the industrial image processing market

Highlights

- Broadest selection in the industry offering various resolutions, speeds, interfaces and sensors from all leading manufacturers
- State-of-the-art CMOS sensor technology
- High value-add features



For more information, please visit baslerweb.com/ace

ace Product Lines

(real sizes)









ace Classic Keyfacts

The ace Classic includes camera models with CMOS sensors from CMOSIS. e2V and ON Semiconductor (MT line) as well as CCD sensors from Sony. It offers a broad selection of interfaces (USB 3.0, GigE, Camera Link) and covers resolutions from VGA to 14 MP.

- First of its kind and the most successful camera series in the Machine Vision market
- Standard Feature Set







ace U Keyfacts

With speeds of up to 751 fps and the latest CMOS sensors from Sony (Pregius, STARVIS, Exmor R) and ON Semiconductor (PYTHON), the ace U represents the next evolution of the ace in the areas of sensor technology and firmware features.

Advanced Feature Set including PGI, a unique feature combination, consisting of 5×5 Debayering, Color-Anti-Aliasing, Denoising and Improved Sharpness







ace L Keyfacts

The ace L profits from the same evolutionary steps in firmware features as the ace U. Furthermore, it is capable of carrying high resolution 9 and 12 MP Sony Pregius CMOS sensors with optical formats above 1".

- Brilliant image quality at speeds of up to 42 fps
- Advanced Feature Set including PGI, a unique feature combination, consisting of 5×5 Debayering, Color-Anti-Aliasing, Denoising and Improved Sharpness



PGI Feature Set

All cameras within the ace U and ace L product line come with Basler's powerful in-camera image optimization PGI that improves your images at the full speed of your camera. It is a unique combination of 5×5 Debayering, Color-Anti-Aliasing, Denoising and Improved Sharpness. This gives you the opportunity to get the best pictures directly from your camera without any

additional processor load. Use the options of the Basler pylon Camera Software Suite to enable PGI, or change settings for selected PGI components for optimal results



Learn more about PGI at baslerweb.com/PGI

ALL YOU NEED IS ACE.

ANY INDUSTRY. ANY NEED. WITH MORE THAN 130 MODELS THERE'S AN ACE FOR IT ALL.



BASLER ACE USB	
Product Group Specifications	
Interface	USB 3.0
Housing Size [L×W×H]	ace Classic/ace U: 29.3 mm×29 mm×29 mm, ace L: 35.8 mm×40 mm×30 mm
Housing Temperature	0 °C - 50 °C¹
Typical Weight	< 80 g
Lens Mount	ace Classic: C- or CS-mount (depending on model) ace U/ace L: C-mount
Power Supply	Via USB 3.0 interface
Digital I/O	1 opto-isolated input + 1 opto-isolated output + 2 Fast-GPIO (configurable as In/Out)
Power Suspend Mode	Yes, less than 0.02 W, configurable
Synchronization	Via hardware trigger, via software trigger or free-run
Exposure Control	Via hardware trigger² or programmable via the camera API
Conformity	CE, RoHS, GenlCam, USB3 Vision, IP30, UL, FCC, KC
Driver	Basler pylon Camera Software Suite or 3rd party USB3 Vision Software
Operating System	Windows, Linux, macOS

¹ 0 °C - 60 °C for acA2040-90um/uc, acA2040-90umNIR.

 $^{^{\}rm 2}$ Not applicable for ace models with sensors of the MT line from ON Semiconductor.

CAMERA MODEL	SENSOR	RESOLUTION [H×VPIXELS]	RESOLUTION [MP]	SENSOR TYPE	SHUTTER	FRAME RATE [FPS]	PIXEL SIZE [μm²]	OPTICAL SIZE
Basler ace Classic								
acA640-90um/uc	ICX424	659×494	VGA	CCD	Global	90	7.4×7.4	1/3"
acA640-120um/uc	ICX618	659 × 494	VGA	CCD	Global	120	5.6 × 5.6	1/4"
acA1300-30um/uc	ICX445	1296×966	1.3	CCD	Global	30	3.75×3.75	1/3"
acA1600-20um/uc	ICX274	1626×1236	2	CCD	Global	20	4.4×4.4	1/1.8"
acA1920-25um/uc	MT9P031	1920×1080	2	CMOS	Rolling	26	2.2×2.2	1/3.7"
acA2000-165um/uc	CMV2000	2048×1088	2	CMOS	Global	165	5.5×5.5	2/3"
acA2000-165umNIR	CMV2000 NIR-enhanced	2048×1088	2	CMOS	Global	165	5.5×5.5	2/3"
acA2040-90um/uc	CMV4000	2048×2048	4	CMOS	Global	90	5.5×5.5	1"
acA2040-90umNIR	CMV4000 NIR-enhanced	2048×2048	4	CMOS	Global	90	5.5×5.5	1"
acA2500-14um/uc	MT9P031	2592×1944	5	CMOS	Rolling	14	2.2×2.2	1/2.5"
acA3800-14um/uc	MT9J003	3840×2748	10	CMOS	Rolling	14	1.67×1.67	1/2.3"
acA4600-10uc	MT9F002	4608×3288	14	CMOS	Rolling	10	1.4×1.4	1/2.3"







CAMERA MODEL	SENSOR	RESOLUTION [H×VPIXELS]	RESOLUTION [MP]	SENSOR TYPE	SHUTTER	FRAME RATE [FPS]	PIXEL SIZE [μm²]	OPTICAL SIZE
Basler ace U								
acA640-750um/uc	PYTHON 300	640×480	VGA	CMOS	Global	751	4.8×4.8	1/4"
acA720-520um/uc	IMX287	720×540	VGA	CMOS	Global	525	6.9×6.9	1/2.9"
acA800-510um/uc	PYTHON 500	800×600	CCIR	CMOS	Global	511	4.8×4.8	1/3.6"
acA1300-200um/uc	PYTHON 1300	1280×1024	1.3	CMOS	Global	203	4.8×4.8	1/2"
acA1440-220um/uc	IMX273	1440×1080	1.6	CMOS	Global	227	3.45×3.45	1/2.9"
acA1920-40um/uc	IMX249	1920×1200	2.3	CMOS	Global	41	5.86×5.86	1/1.2"
acA1920-150um/uc	PYTHON 2000	1920×1200	2.3	CMOS	Global	150	4.8×4.8	2/3"
acA1920-155um/uc	IMX174	1920×1200	2.3	CMOS	Global	164	5.86×5.86	1/1.2"
acA2040-55um/uc	IMX265	2048×1536	3	CMOS	Global	55	3.45×3.45	1/1.8"
acA2040-120um/uc	IMX252	2048×1536	3	CMOS	Global	120	3.45×3.45	1/1.8"
acA2440-35um/uc	IMX264	2448×2048	5	CMOS	Global	35	3.45×3.45	2/3"
acA2440-75um/uc	IMX250	2448×2048	5	CMOS	Global	75	3.45×3.45	2/3"
acA2500-60um/uc	PYTHON 5000	2592×2048	5	CMOS	Global	60	4.8×4.8	1"
acA3088-57um/uc	IMX178	3088×2064	6	CMOS	Rolling	59	2.4×2.4	1/1.8"
acA4024-29um/uc	IMX226	4024×3036	12	CMOS	Rolling	31	1.85×1.85	1/1.7"
acA5472-17um/uc	IMX183	5472 × 3648	20	CMOS	Rolling	17	2.4×2.4	1"
Basier ace L								
acA4096-30um/uc	IMX267	4096×2168	9	CMOS	Global	32	3.45×3.45	1"
acA4096-40um/uc	IMX255	4096×2168	9	CMOS	Global	42	3.45×3.45	1"
acA4112-20um/uc	IMX304	4096×3000	12	CMOS	Global	23	3.45×3.45	1.1"
acA4112-30um/uc	IMX253	4096×3000	12	CMOS	Global	30	3.45×3.45	1.1"

BASLER ACE GIGE	
Product Group Specifications	
Interface	Fast Ethernet (100 Mbit/s) or GigE (1000 Mbit/s)
Housing Size [L×W×H]	ace Classic/ace U: 42 mm×29 mm×29 mm, ace L: 50 mm×40 mm×30 mm
Housing Temperature during operation	0°C-50°C
Typical Weight	<90 g
Lens Mount	ace Classic: C- or CS-mount (depending on model) ace U/ace L: C-mount
Power Supply	ace Classic: Power over Ethernet (IEEE 802.3af) or 12 VDC (+/- 10%) ace U/ace L: Power over Ethernet (IEEE 802.3af) or 12-24 VDC (+/- 10%) ¹
Digital I/o	ace Classic: 1 opto-isolated input + 1 opto-isolated output ace U/ace L: 1 opto-isolated input + 1 opto-isolated output + 1 GPIO
Synchronization	Via hardware trigger, via software trigger, or free-run
Exposure Control	Via hardware trigger² or programmable via the camera API
Conformity	CE, RoHS, GenlCam, GigE Vision, IP30, UL, FCC, IEEE 802.3af (PoE), KC
Driver	Basler pylon Camera Software Suite or 3rd party GigE Vision Software
Operating System	Windows, Linux, macOS

Also applies to ace Classic models acA3800-10gm/gc, acA4600-7gc.
 Not applicable for acA1280-60gm/gc, acA1300-60gm/gc, acA1600-60gm/gc, acA3800-10gm/gc, acA4600-7gc.





CAMERA MODEL	SENSOR	RESOLUTION [H×VPIXELS]	RESOLUTION [MP]	SENSOR TYPE	SHUTTER	FRAME RATE [FPS]	PIXEL SIZE [µm²]	OPTICAL SIZE
Basler ace Classic								
acA640-90gm/gc	ICX424	659×494	VGA	CCD	Global	90	7.4×7.4	1/3"
acA640-120gm/gc	ICX618	659×494	VGA	CCD	Global	120	5.6 × 5.6	1/4"
acA780-75gm/gc	ICX415	782×582	CCIR	CCD	Global	75	8.3×8.3	1/2"
acA1300-22gm/gc	ICX445	1296×966	1.3	CCD	Global	22	3.75×3.75	1/3"
acA1300-30gm/gc	ICX445	1296×966	1.3	CCD	Global	30	3.75×3.75	1/3"
acA1280-60gm/gc	EV76C560	1282×1026	1.3	CMOS	Rolling	60	5.3×5.3	1/1.8"
acA1300-60gm/gc	EV76C560	1282×1026	1.3	CMOS	Global & Rolling	60	5.3×5.3	1/1.8"
acA1300-60gmNIR	EV76C661	1282×1026	1.3	CMOS	Global & Rolling	60	5.3×5.3	1/1.8"
acA1600-20gm/gc	ICX274	1626×1236	2	CCD	Global	20	4.4×4.4	1/1.8"
acA1600-60gm/gc	EV76C570	1602×1202	2	CMOS	Global & Rolling	60	4.5×4.5	1/1.8"
acA1920-25gm/gc	MT9P031	1920×1080	2	CMOS	Rolling	25	2.2×2.2	1/3.7"
acA2000-50gm/gc	CMV2000	2048×1088	2	CMOS	Global	50	5.5×5.5	2/3"
acA2000-50gmNIR	CMV2000 NIR-enhanced	2048×1088	2	CMOS	Global	50	5.5×5.5	2/3"
acA2040-25gm/gc	CMV4000	2048×2048	4	CMOS	Global	25	5.5×5.5	1"
acA2040-25gmNIR	CMV4000 NIR-enhanced	2048×2048	4	CMOS	Global	25	5.5×5.5	1"
acA2500-14gm/gc	MT9P031	2592×1944	5	CMOS	Rolling	14	2.2×2.2	1/2.5"
acA3800-10gm/gc	MT9J003	3840×2748	10	CMOS	Rolling	10	1.67×1.67	1/2.3"
acA4600-7gc	MT9F002	4608×3288	14	CMOS	Rolling	7	1.4×1.4	1/2.3"
Basier ace U								
acA640-121gm	ICX618 Replacement	659×494	VGA	CMOS	Global	134	5.6×5.6	1/4"
acA640-300gm/gc	PYTHON 300	640×480	VGA	CMOS	Global	376	4.8×4.8	1/4"
acA720-290gm/gc	IMX287	720×540	VGA	CMOS	Global	291	6.9×6.9	1/2.9"
acA800-200gm/gc	PYTHON 500	800×600	CCIR	CMOS	Global	240	4.8×4.8	1/3.6"
acA1300-75gm/gc	PYTHON 1300	1280×1024	1.3	CMOS	Global	88	4.8×4.8	1/2"
acA1440-73gm/gc	IMX273	1440×1080	1.6	CMOS	Global	73	3.45×3.45	1/2.9"
acA1920-40gm/gc	IMX249	1920×1200	2.3	CMOS	Global	42	5.86×5.86	1/1.2"
acA1920-48gm/gc	PYTHON 2000	1920×1200	2.3	CMOS	Global	50	4.8×4.8	2/3"
acA1920-50gm/gc	IMX174	1920×1200	2.3	CMOS	Global	50	5.86×5.86	1/1.2"
acA2040-35gm/gc	IMX265	2048×1536	3	CMOS	Global	36	3.45×3.45	1/1.8"
acA2440-20gm/gc	IMX264	2448×2048	5	CMOS	Global	23	3.45×3.45	2/3"
acA2500-20gm/gc	PYTHON 5000	2592×2048	5	CMOS	Global	21	4.8×4.8	1"
acA3088-16gm/gc	IMX178	3088×2064	6	CMOS	Rolling	16	2.4×2.4	1/1.8"
acA4024-8gm/gc	IMX226	4024×3036	12	CMOS	Rolling	8	1.85×1.85	1/1.7"
acA5472-5gm/gc	IMX183	5472×3648	20	CMOS	Rolling	5	2.4×2.4	1"
Basier ace L								
acA4096-11gm/gc	IMX267	4096×2160	9	CMOS	Global	12	3.45×3.45	1"
acA4112-8gm/gc	IMX304	4096×3000	12	CMOS	Global	8	3.45×3.45	1.1"





BASLER ACE CAMERA LINK	
Product Group Specifications	
Interface	Camera Link (base, medium or full)
Housing Size [L×W×H]	42 mm×29 mm×29 mm, ace
Housing Temperature during operation	0°C-50°C
Typical Weight	≈ 100 g
Lens Mount	C-mount.
Power Supply	Power over Camera Link (PoCL) or 12VDC (+/- 10%)
Digital I/o	1 opto-isolated input or output (GPIO)
Synchronization	Via hardware trigger, via software trigger or free-run
Exposure Control	Trigger width or timed
Conformity	CE, RoHS, GenlCam, Camera Link, IP30, FCC, KC
Driver	Basler pylon Camera Software Suite or 3rd party Camera Link Software
Operating System	Windows, Linux, macOS

CAMERA MODEL	SENSOR	RESOLUTION [H×VPIXELS]	RESOLUTION [MP]	SENSOR TYPE	SHUTTER	FRAME RATE [FPS]	PIXEL SIZE [µm²]	OPTICAL SIZE
Basler ace Classic								
acA2000-340km/kc	CMV2000	2048×1088	2	CMOS	Global	340	5.5×5.5	2/3"
acA2000-340kmNIR	CMV2000	2048×1088	2	CMOS	Global	340	5.5×5.5	2/3"
acA2040-180km/kc	CMV4000	2048×2048	4	CMOS	Global	180	5.5×5.5	1"
acA2040-180kmNIR	CMV4000	2048×2048	4	CMOS	Global	180	5.5×5.5	1"



Basler boost

It's time to launch your application into new galaxies of performance

The boost is Basler's first camera with a CoaXPress 2.0 interface that offers its users an unprecedentedly high bandwidth for data transfer. New CMOS sensors are combined with the latest frame grabber technology. This leads to easy and fast transmission of large amounts of data over long distances – for an extraordinary price/ performance ratio.

Evolve with CoaXPress 2.0 (CXP-12)

With the boost series, Basler is one of the first camera manufacturers on the market to expand its portfolio with a camera featuring the CoaXPress standard in its version 2.0 combined with modern CMOS sensor technology. High speed, high resolution and easy cabling are just some of the advantages of this match of latest technology developments. Upgrade your Camera Link or CXP-6 vision system and reduce your system costs significantly by switching to CoaXPress 2.0 with Basler's boost series.

Bundle with CXP-12 Interface Card

If you need the right interface card for your application, Basler has a perfect solution for you. While in the past customers had to purchase the various hardware components from different suppliers, now we offer you

the opportunity to single-source what you need. The advantage: a smooth integration of tested and qualified components into your image processing system and at the same time a noticeable cost advantage. Basler's pylon Camera Software Suite addresses the camera as well as the interface card, making it even easier to integrate the application.

Evaluation Kit - Everything You Need for Testing

Testing is essential, but it's also a hassle, and can slow down your project plans, especially when dealing with new interface versions like CoaXPress 2.0. Therefore, we provide not only camera and interface card, but also all suitable vision components for your test scenario with our CXP-12 Starter Kit including CoaXPress cable, I/O cabling, camera cooling and lens mount adapter.

Highlights

- Excellent image quality with 9MP/12MP Sony Pregius CMOS sensors
- 12.5 Gbps transfer rate through one channel
- Impeccable image transmission via powerful CoaXPress 2.0 (CXP-12) interface
- Easy installation with matching Basler CXP-12 interface card













BASLER BOOST	
Product Group Specifications	
Interface	CoaXPress 2.0 (CXP-12)
Housing Size [L×W×H]	45 mm×80 mm×80 mm
Housing Temperature during operation	0 °C - 50 °C
Typical Weight	480 g
Lens Mount	Flexible mount concept (e.g. adapters available for C-mount, F-mount, M42×0.75 and M42×1)
Power Supply	PoCXP or 24 VDC
Digital I/O	1 input, 2 GPIO
Synchronization	Via hardware trigger, via software trigger, or free-run
Exposure Control	Via hardware trigger or programmable via the camera API
Conformity	CoaXPress, CE, RoHS, GenlCam
Driver	Basler pylon Camera Software Suite
Operating System	Windows, Linux (64-Bit)

BASLER CXP-12 INTERFACE CARD 1C	
Product Group Specifications	
Data Rate	3260 MB/s
Interface Host	PCIe 3 x4
On-Board Memory	1 GB DDR4-RAM
Size (L×W×H)	PCIe low profile card (167.65 mm×68.9 mm×18 mm)
Camera Interface	1x Micro-BNC (HD-BNC)
Power Supply	PCIe 6-pin connector 12 V (required for PoCXP)
Trigger Connector	D-Sub Micro-D 15pin
Typical Weight	180 g
Software	Basler pylon Camera Software Suite (version 6.1 or higher)
Operating System	Windows, Linux (64-Bit)
Conformity	CE, RoHS, WEEE, REACH, GenlCam

CAMERA MODEL	SENSOR	RESOLUTION [H×VPIXELS]	RESOLUTION [MP]	SENSOR TYPE	SHUTTER	FRAME RATE [FPS]	PIXEL SIZE [µm²]	OPTICAL SIZE
Basler boost								
boA4112-68cm/cc	IMX253	4096×3000	12	CMOS	Global	68	3.45×3.45	1.1"
boA4096-93cm/cc	IMX255	4096×2168	9	CMOS	Global	93	3.45×3.45	1"
CXP-12 Bundle boA4112-68cm/cc 1C	IMX253	4096×3000	12	CMOS	Global	68	3.45×3.45	1.1"
CXP-12 Bundle boA4096-93cm/cc 1C	IMX255	4096×2168	9	CMOS	Global	93	3.45×3.45	1"
CXP-12 Evaluation Kit boA4112-68cm/cc 1C	IMX253	4096×3000	12	CMOS	Global	68	3.45×3.45	1.1"
CXP-12 Evaluation Kit boA4096-93cm/cc 1C	IMX255	4096×2168	9	CMOS	Global	93	3.45×3.45	1"



Basler beat

High speed and high CMOS image quality combined in a proven design

The convincing argument for this advanced camera family starts with its superior image quality even at high image capture rates and high resolutions. The Basler beat series uses the high-speed and very sensitive CMOS sensor CMV12000 by CMOSIS. It features both a mono and color model with a full resolution of 12 megapixels with progressive scan and global shutter technology. This CMOS sensor yields far better image quality than the older CMOS sensors. Its output is easily comparable to the image quality created by CCD sensors.

Highlights

- Ideal fit for price-sensitive applications where high speed and high resolution are a must
- High bandwidth connection for maximum grabbing speed with Camera Link, and compatibility with all common frame grabbers

For more information, please visit baslerweb.com/beat





BASLER BEAT	
Product Group Specifications	
Interface	Camera Link
Housing Size [L×W×H]	40 mm×56 mm×62 mm
Housing Temperature during operation	0 °C to +60 °C
Typical Weight	210g
Lens Mount	F-mount, M58 x 0.75, M42 x 0.75, M42 x 1
Power Supply	12-24 VDC
Digital I/o	via camera control signals (max. 5)
Synchronization	Via hardware trigger, via software trigger, or free-run
Exposure Control	Trigger width, timed, or off
Conformity	CE, RoHS, GenlCam, IP30, UL, FCC, Camera Link, KC
Driver	Basler pylon Camera Software Suite or 3rd party Camera Link Software
Operating System	Windows, Linux, macOS

CAMERA MODEL	SENSOR	RESOLUTION [H×VPIXELS]	RESOLUTION [MP]	SENSOR TYPE	SHUTTER	FRAME RATE [FPS]	PIXEL SIZE [µm²]	OPTICAL SIZE
Basler beat								
beA4000-62km	CMV12000	4096×3072	12.0	CMOS	Global	62	5.5×5.5	1.75"
beA4000-62kc	CMV12000	4088×3070	12.0	CMOS	Global	62	5.5×5.5	1.75"



Basler pulse

A compact and low weight camera, with elegant design

The pulse series stands out, starting with a sharp, robust metal housing including tripod adapter and a CS-mount which can easily be converted to C- or S-mount. pulse cameras are equipped with the USB3 Vision plug and play interface and offer great stability and impressively low power consumption - only 1.3 watts. These and other features make the Basler pulse a very compact solution for easy system integration as well as for the switch from analog to digital vision technology.

Highlights

- Sharp design with elegant, lightweight and small-size metal housing
- Most pristine and colorful images with highquality CMOS sensors with global and rolling shutter options
- Resolutions from 1.2 to 5 MP and up to 60 fps
- Including PGI feature set



For more information, please visit baslerweb.com/pulse



BASLER PULSE	
Product Group Specifications	
Interface	USB 3.0
Housing Size [L×W×H]	38.8 mm × 28.2 mm
Housing Temperature during operation	0 °C - 50 °C
Typical Weight	<60g
Lens Mount	CS-mount CS-mount
Power Supply	Via USB 3.0 interface
Digital I/o	-
Synchronization	free-run
Exposure Control	Programmable via the camera API
Conformity	FCC Class B, CE, RoHS, GenlCam, UL, USB3 Vision, KC ¹
Driver	Basler pylon Camera Software Suite or 3rd party USB3 Vision Software
Operating System	Windows, Linux, macOS

¹ Only for selected models, please refer to our website *baslerweb.com/pulse* for detailed information.

CAMERA MODEL	SENSOR	RESOLUTION [H×VPIXELS]	RESOLUTION [MP]	SENSOR TYPE	SHUTTER	FRAME RATE [FPS]	PIXEL SIZE [µm²]	OPTICAL SIZE
Basier pulse								
puA1280-54um/uc	AR0134	1280×960	1.2	CMOS	Global	54	3.75×3.75	1/3"
puA1600-60um/uc	EV76C570	1600×1200	2.0	CMOS	Global	60	4.5×4.5	1/1.8"
puA1920-30um/uc	MT9P031	1920×1080	2.0	CMOS	Rolling	30	2.2×2.2	1/3.7"
puA2500-14um/uc	MT9P031	2592×1944	5.0	CMOS	Rolling	14	2.2×2.2	1/2.5"



Basler scout

Sophisticated in detail, versatile and proven worldwide



Highlights

- Selected high quality CCD sensors from Sony and CMOS sensors from ON Semiconductor
- Up to 12 bit depths and no bandwidth limitation on 8 bit data flow inside the camera
- Small, rugged housing for easy integration
- Perfect fit for a variety of applications
- VGA to 2 MP and up to 70 fps



For more information, please visit baslerweb.com/scout

BASLER SCOUT	
Product Group Specifications	
Interface	GigE
Housing Size [L×W×H]	73.7 mm×44 mm×29 mm
Housing Temperature during operation	0 °C - 50 °C
Typical Weight	160-170 g (depending on model)
Lens Mount	C-mount
Power Supply	12-24 VDC
Digital I/o	2 opto-isolated inputs, 4 opto-isolated outputs
Synchronization	Via hardware trigger or via software trigger
Exposure Control	Programmable via the camera API
Conformity	CE, RoHS, GenlCam, GigE Vision, IP30, FCC, KC ¹
Driver	Basler pylon Camera Software Suite or 3rd party GigE Vision Software
Operating System	Windows, Linux

¹ Only for selected models, please refer to our website *baslerweb.com/scout* for detailed information.

CAMERA MODEL	SENSOR	RESOLUTION [H×VPIXELS]	RESOLUTION [MP]	SENSOR TYPE	SHUTTER	FRAME RATE [FPS]	PIXEL SIZE [μm²]	OPTICAL SIZE
Basier scout								
scA640-70gm/gc	ICX424	659×494	VGA	CCD	Global	70	7.4×7.4	1/3"
scA750-60gm/gc	MT9V022	752×480	VGA	CMOS	Global	64	6.0×6.0	1/3"
scA1300-32gm/gc	ICX445	1296×966	1.3	CCD	Global	32	3.75×3.75	1/3"
scA1400-17gm	ICX285	1392×1040	1.4	CCD	Global	17	6.45×6.45	2/3"
scA1400-30gm	ICX285	1392×1040	1.4	CCD	Global	30	6.45×6.45	2/3"
scA1600-14gm/gc	ICX274	1628×1236	2.0	CCD	Global	14	4.4×4.4	1/1.8"
scA1600-28gm/gc	ICX274	1628×1236	2.0	CCD	Global	28	4.4×4.4	1/1.8"



Basler racer

Exceptional line scan performance - low space requirement



Highlights

- Superior speed, reliability and image quality combined with low space requirement and highly attractive pricing
- CMOS sensors with 2k to 12k resolution and up to 80 kHz line rate
- Perfect fit for a wide range of applications — including multicamera systems



For more information, please visit baslerweb.com/racer

BASLER RACER	
Product Group Specifications	
Interface	GigE, Camera Link
Housing Size [L × W × H]	GigE: 36.2 mm×56 mm×62 mm, CL: 33.8 mm×56 mm×62 mm
Housing Temperature during operation	0 °C - 60 °C
Typical Weight	GigE: ca. 240 g, CL: ca. 210 g
Lens Mount	C-mount, F-mount, M42×1, M42×0.75, M58×0.75
Power Supply	12-24 VDC (±5%), PoCL ¹
Digital I/o	GigE: 3 in/2 out, CL: via camera control signals (max. 4)
Synchronization	Via hardware trigger, via software trigger, or free-run
Exposure Control	Trigger width or timed
Conformity	CE, RoHS, GenlCam, IP30, UL, FCC, GigE Vision/Camera Link, KC
Driver	Basler pylon Camera Software Suite or 3rd party Software
Operating System	Windows, Linux, macOS

¹ raL2048-80km and raL4096-80km only.

CAMERA MODEL	SENSOR	RESOLUTION [H×VPIXELS]	RESOLUTION [MP]	SENSOR TYPE	SHUTTER	LINE RATE [kHz]	PIXEL SIZE [μm²]	SENSOR SIZE [mm²]
Basler racer GigE								
raL2048-48gm	DR-2k-7	2048×1	2k	CMOS	Global	51	7.0×7.0	14.3
raL4096-24gm	DR-4k-7	4096×1	4k	CMOS	Global	26	7.0 × 7.0	28.7
raL6144-16gm	DR-6k-7	6144×1	6k	CMOS	Global	17	7.0 × 7.0	43.0
raL8192-12gm	DR-8k-3.5	8192×1	8k	CMOS	Global	12	3.5×3.5	28.7
raL12288-8gm	DR-12k-3.5	12288×1	12k	CMOS	Global	8	3.5 × 3.5	43.0
Basler racer Camera Link								
raL2048-80km	DR-2k-7	2048×1	2k	CMOS	Global	80	7.0×7.0	14.3
raL4096-80km	DR-4k-7	4096×1	4k	CMOS	Global	80	7.0 × 7.0	28.7
raL6144-80km	DR-6k-7	6144×1	6k	CMOS	Global	80	7.0 × 7.0	43.0
raL8192-80km	DR-8k-3.5	8192×1	8k	CMOS	Global	80	3.5×3.5	28.7
raL12288-66km	DR-12k-3.5	12288×1	12k	CMOS	Global	66	3.5×3.5	43.0

Basler IP Fixed Box

Surveillance cameras with exceptional light sensitivity and premium image quality



Highlights

- Featuring CCD and CMOS sensors with resolutions of 1.3 to 5 MP and up to 30 fps
- Multi-streaming and multi-encoding
- DC iris control, PoE, microSDHC card slot
- MJPEG, MPEG-4, H.264
- Robust metal housing





BASLER IP CAMERAS

Product (Group Spe	cifications
-----------	-----------	-------------

Product Group Specificatio	ns
Interface	Fast Ethernet
Housing Size [L×W×H]	109.7 mm×29 mm×44 mm (full metal casing)
Housing Temperature during operation	-10 °C - 50 °C
Typical Weight	210 g
Lens Mount	CS-mount, DC iris drive (lens not included), C-mount ¹
Power Supply	PoE (Power over Ethernet IEEE 802.3af Class 2) or 12 to 24 VDC
Digital I/O	3 (configurable)
Alarm Management	events triggered by motion detection or external input; ring buffer for pre and post alarm images; image upload over FTP, e-mail or HTTP and microSDHC card slot for local storage
Conformity	FCC Class B, CE, RoHS, IP30, ONVIF
Video Compression	MJPEG, MPEG-4, H.264 (MPEG-4 AVC)
Video Streaming	multi streaming and multi encoding, multicast and unicast

¹ Only for BIP2-1920-30c.

CAMERA MODEL	RESOLUTION [H×V PI×ELS]	RESOLUTION [MP]	SENSOR TYPE	SHUTTER	MA× FRAME RATE [FPS]	PIXELSIZE [µm²]	OPTICAL SIZE	DAY/NIGHT
Basler IP Fixed Box								
BIP2-1280c	1280×720	720p HD	CMOS	Rolling	30.0	3.3×3.3	1/3"	
BIP2-1280c-dn	1280×720	720p HD	CMOS	Rolling	30.0	3.3×3.3	1/3"	movable IR-cut filter
BIP2-1300c	1280×960	1.3 MP	CCD	Global	30.0	3.75×3.75	1/3"	
BIP2-1300c-dn	1280×960	1.3 MP	CCD	Global	30.0	3.75×3.75	1/3"	movable IR-cut filter
BIP2-1600-25c	1600×1200	2 MP	CCD	Global	25.0	4.4×4.4	1/1.8"	
BIP2-1600-25c-dn	1600×1200	2 MP	CCD	Global	25.0	4.4×4.4	1/1.8"	movable IR-cut filter
BIP2-1600c	1600×1200	2 MP	CCD	Global	12.5	4.4×4.4	1/1.8"	
BIP2-1600c-dn	1600×1200	2 MP	CCD	Global	12.5	4.4×4.4	1/1.8"	movable IR-cut filter
BIP2-1920-30c	1920×1080	1080p Full HD	CMOS	Global	30.0	5.86×5.86	1/1.3"	
BIP2-1920c	1920×1080	1080p Full HD	CMOS	Rolling	30.0	2.2×2.2	1/3"	
BIP2-1920c-dn	1920×1080	1080p Full HD	CMOS	Rolling	30.0	2.2×2.2	1/3"	movable IR-cut filter
BIP2-2500c	2560×1920	5 MP	CMOS	Rolling	9.0	2.2×2.2	1/2.5"	
BIP2-2500c-dn	2560×1920	5 MP	CMOS	Rolling	9.0	2.2×2.2	1/2.5"	movable IR-cut filter

Embedded Vision Meets Simplicity

We focus on the simple integration to embedded vision systems. In this way, we help our customers to develop applications that create a safer and smarter future.

Combining embedded design and vision technology is a rising trend. Embedded vision will replace a variety of PC-based image processing solutions and at the same time enable a number of new applications in which small size, low power consumption and low costs are important.

Basler Embedded Vision Solutions:

We Bring Your Idea to Life

To do so we support you in every step for the realization of your embedded vision application: from consulting to development, production and life cycle management. Our broad product portfolio gives you everything you need to set up a system, and our software gets everything up and running immediately.

Consulting



Development



Production



Life Cycle Management

One-Stop Shopping: Your Benefits with Basler Embedded Vision Solutions

- Expert knowledge in vision technology: more than 30 years of experience in image processing
- Competent consulting and support in the development of your embedded vision system
- Broad product portfolio: Camera module, processor unit and application software from one source
- Integration: Extensive software and IoT competence



Basler Embedded Vision Kits

Our standard is your starting point

As a standard, we have enabled specifically suited hardware and software components and put them together in our kits. They offer everything you need to evaluate Basler dart camera modules, the platform and their various interface technologies so they can be easily designed in. This way, you can start your embedded vision project as hassle free as possible! Our Embedded Vision Kits are powered by:











The four kinds of Embedded Vision Kits all feature a dart color camera module with S-mount, a lens and necessary cabling.

Highlights

- Ready-to-go with pre-installed BSP (Board Support Packages) and sample implementation
- All necessary camera accessories included
- pylon Software Development Kit (SDK) for the simple creation of applications in different programming languages

For more information, please visit baslerweb.com/embedded-vision



Evaluation Kit: USB 3.0 Interface

- Due to the USB 3.0 interface, the Basler Evaluation Kit is an easy to install vision kit that works on every PC hardware and embedded system with USB 2.0 or USB 3.0 connector.
- For easy evaluation of camera utilization and pylon Software Suite features.



КІТ	SENSOR	RESOLUTION [MP]	FRAME RATE [FPS]
daA2500-14uc-EVA	MT9P031	5.0	14

Add-on Camera Kits

- Add-on Camera Kits are suitable to extend your existing processing board with Basler vision components.
- Suitable software components including camera driver and pylon Software Development Kit (SDK) can be downloaded from baslerweb.com/software.





	КІТ	SUITABLE FOR ¹	ADAPTER BOARD	ON-CAMERA ISP	SENSOR	RESOLUTION [MP]	FRAME RATE [FPS]
	daA2500-60mci-IMX8-EVK-AddOn	NXP® EVK i.MX 8M Mini i.MX 8M Quad i.MX 8QuadMax	Basler BCON for MIPI to Mini SAS	•	AR0521	5.0	60
	daA4200-30mci-IMX8-EVK-AddOn	NXP® EVK i.MX 8M Mini i.MX 8M Quad i.MX 8QuadMax	Basler BCON for MIPI to Mini SAS	•	AR1335	13.0	30
*	daA2500-60mc-IMX8MP-EVK-AddOn	NXP® EVK i.MX 8M Plus	Basler BCON for MIPI to Mini SAS		AR0521	5.0	60
*	daA3840-30mc-IMX8MP-EVK-AddOn	NXP® EVK i.MX 8M Plus	Basler BCON for MIPI to Mini SAS			8.0	30
*	daA2500-60mci-JNANO-NVDK-AddOn	NVIDIA® Jetson™ Nano	Basler BCON for MIPI to Jetson Nano Developer Board	•	AR0521	5.0	60
*	daA4200-30mci-JNANO-NVDK-AddOn	NVIDIA® Jetson™ Nano	Basler BCON for MIPI to Jetson Nano Developer Board	•	AR1335	13.0	30

¹ Processing Board NOT included

Embedded Vision Development Kits

- Basler Embedded Vision Development Kits are ready-to-use development kits to immediately start prototyping your vision application.
- Software components including camera driver and pylon Software Development Kit (SDK) are already preinstalled.



	КІТ	PROCESSOR	BOARD	ADAPTER BOARD	ON-CAMERA ISP	SENSOR	RESOLUTION [MP]	FRAME RATE [FPS]
	BCON for LVDS							
	daA2500-14lc-MZ7010	Xilinx Zynq 7010	SoM: MicroZed 7010	MicroZed BCON carrier card	FPGA	MT9P031	5.0	14
	BCON for MIPI							
	daA2500-60mc-SD820-DB8	Qualcomm Snapdragon 820	DB8	Basler BCON for MIPI Mezzanine Board		AR0521	5.0	60
•	daA4200-30mci-MX8MM-VAR	NXP® i.MX 8M Mini	Variscite DART- MX8M-MINI	Basler BCON for MIPI to Variscite DART- MX8M-MINI Adapter Board	•	AR1335	13.0	30
	daA4200-30mci-JNANO-NVDK	NVIDIA® Jetson™ Nano	Jetson Nano Developer Board	Basler BCON for MIPI to Jetson Nano Developer Board	•	AR1335	13.0	30

AI Vision Solution Kit

- The AI Vision Solution Kit is a ready to-use development kit with pre-installed cloud connectivity (AWS Amazon Web Services).
- It provides an integrated software architecture for the deployment of machine learning modules from the cloud to the edge device.
- Application software: people detection, object detection



КІТ	PROCESSOR	BOARD	ADAPTER BOARD	ON-CAMERA ISP	SENSOR	RESOLUTION [MP]	FRAME RATE [FPS]
daA4200-30mci-JNANO-NVDK-AIA	NVIDIA® Jetson™ Nano	Jetson Nano Developer Board	Basler BCON for MIPI to Jetson Nano Developer Board	•	AR1335	13.0	30

Basler dart

With its single-board design, the Basler dart camera series offers the latest technology in a small form factor. The dart not only scores points with its compact design, but also with its excellent price/performance ratio and flexible integration capabilities: The camera modules can be connected to a single board computer (SBC) via USB 3.0, for example, or directly to a SoC (System-on-Chip) or FPGA (Field Programmable Gate Array) via MIPI or LVDS based data transmission. This allows Basler dart cameras to be used for a variety of embedded and machine vision solutions

Image Signal Processing: on the camera or on the processing unit, just as required

dart cameras provide in-camera image pre-processing performed by an integrated Image Signal Processor (ISP). For those embedded systems that already provide an ISP Basler offers camera modules without ISP but with drivers utilizing the host's ISP - resulting in the leanest solution and a cost optimized set up.

Highlights

- Smallest board level cameras with extremely low weight and low power consumption
- Bare board: just 27 mm×27 mm and 5 g in weight; S- and CS-mount: only 29 mm × 29 mm at 15 g
- Popular CMOS sensors from Sony, ON Semiconductor and e2v with resolutions from 1.2 to 13 MP and up to 160 fps
- USB3 Vision: Plug and play with a single cable solution compliant with industry standards
- Basler BCON for MIPI interface tailor-made for MIPI CSI-2 connections
- Excellent color reliability and image adjustment features for color-critical applications
- Best-in-class image pre-processing like debayering, denoising, improved sharpness, and more



For more information, please visit baslerweb.com/dart

Image processing in on-camera ISP





NEW

With on-camera ISP: Bare board and S-mount models with BCON for MIPI interface and 5 or 13 MP resolution. Here, specific drivers for NXP®'s i.MX 8M Mini, 8M Quad, 8QuadMax and NVIDIA®'s Jetson™ platform are available as a standard.

Image Processing in host ISP





NEW

Uses the ISP of NXP®'s latest processing board i.MX 8M Plus: The new 8 MP dart BCON for MIPI camera module features a premium 4K sensor with excellent High Dynamic Range (HDR) from ON Semiconductor. Further SoCs with integrated ISP can be supported upon request.



For even more flexibility: New dart USB 3.0 models













Basler dart BCON for MIPI

Basler dart BCON for LVDS

Basler dart USB 3.0

BASLER DART	
Product Group Specifications	
Interface	BCON for MIPI (MIPI CSI-2), BCON for LVDS, USB 3.0
Housing Size [W×H]	27 mm×27 mm (bare board); 29 mm×29 mm (other mount versions)
Camera Depth	5.3 mm - 8.0 mm (bare board); 18 mm - 19.9 mm (other mount versions)
Housing Temperature during operation	0 °C - 50 °C
Typical Weight	5 g (bare board); 10 g -15 g (other mount versions)
Lens Mount	USB 3.0/BCON for LVDS: bare board, S-mount or CS-mount BCON for MIPI: bare board or S-mount
Power Requirements	5V / 0.6 W - 2.0 W
Digital I/O	2 outputs / 2 inputs¹
Synchronization	Via hardware trigger, via software trigger, or free-run ²
Exposure Control	Via hardware trigger or programmable via the camera API ²
Conformity	CE, RoHS, GenlCam, USB3 Vision, UL, FCC, KC ²
Driver	Basler pylon Camera Software Suite
Operating System	Windows, Linux, macOS

¹ Input LVDS models.

² Depending on model.

CAMERA MODEL	SENSOR	RESOLUTION [H×VPIXELS]	RESOLUTION [MP]	SENSOR TYPE	SHUTTER	FRAME RATE [FPS]	PIXEL SIZE [µm²]	OPTICAL SIZE
Basier dart BCON for MIPI								
★ daA2500-60mci²	AR0521	2560×1920	5.0	CMOS	Rolling	60	2.2×2.2	1/2.5"
★ daA4200-30mci²	AR1335	4208×3120	13.0	CMOS	Rolling	30	1.1×1.1	1/3"
daA2500-60mc	AR0521	2560×1920	5.0	CMOS	Rolling	60	2.2×2.2	1/2.5"
daA3840-30mc		3840 ×2160	8.0	CMOS	Rolling	30	2.1×2.1	1/1.8"
Basler dart BCON for LVDS								
daA1280-54lm/lc	AR0134	1280×960	1.2	CMOS	Global	54	3.75×3.75	1/3"
daA1600-60lm/lc	EV76C570	1600×1200	2.0	CMOS	Global	60	4.5×4.5	1/1.8"
daA2500-14lm/lc	MT9P031	2592×1944	5.0	CMOS	Rolling	14	2.2×2.2	1/2.5"
Basler dart USB 3.0								
daA1280-54um/uc	AR0134	1280×960	1.2	CMOS	Global	54	3.75×3.75	1/3"
daA1600-60um/uc	EV76C570	1600×1200	2.0	CMOS	Global	60	4.5×4.5	1/1.8"
daA1920-15um¹	MT9P031	1920×1080	2.0	CMOS	Rolling	15	2.2×2.2	1/3.7"
daA1920-30um/uc	MT9P031	1920×1080	2.0	CMOS	Rolling	30	2.2×2.2	1/3.7"
daA1920-160um/uc	IMX392	1920×1200	2.3	CMOS	Global	160	3.45×3.45	1/2.3"
daA2500-14um/uc	MT9P031	2592×1944	5.0	CMOS	Rolling	14	2.2×2.2	1/2.5"
daA3840-45um/uc	IMX334	3840×2160	8.3	CMOS	Rolling	45	2.00×2.00	1/1.8"

¹ Bare board only.

² On-camera ISP.

Basler MED ace

Basler MED ace area scan cameras are Basler's first camera series specifically designed for Medical & Life Sciences. They are also the perfect answer to the discontinuation of CCD sensors. Equipped with CMOS sensor technology at its best, the MED ace delivers even better image quality at much lower costs than CCD cameras.

With Sony's powerful PREGIUS sensors and exceptional PYTHON sensors by ON Semiconductor, the Basler MED ace stands out with up to 164 fps and 20 MP, pixel sizes up to $5.86~\mu m$ and sensor sizes up to 1.1~inch.

Highlights

- Area scan camera specifically designed for Medical & Life Sciences
- Including Basler's powerful MED Feature Sets
- Latest CMOS technology with Sony PREGIUS and ON Semiconductor PYTHON sensors
- Compliant with ISO 13485:2016
- Ideal for applications such as microscopy, laboratory automation, ophthalmology

For more information, please visit baslerweb.com/MEDace



Basler's Powerful MED Feature Sets

Basler's unique and industry-leading MED Feature Sets for Medical & Life Sciences deliver everything that our customers are looking for. They combine market-leading hardware, firmware and pylon software features:

Easy Compliance



Brilliant Image



Perfect Color



Dust Protection



Low Light Imaging



Industrial Excellence



High Speed



Basler developed these unique features specifically to address the high imaging demands in Medical & Life Sciences and to reduce our customers' development efforts.

Compliant with ISO 13485:2016

With the certification according to ISO 13485:2016, Basler has proven its quality standards. We have adapted our quality management system to the requirements of the ISO 13485:2016 standard in selected organizational areas, according to which we produce, distribute and service the Basler MED ace cameras.

For you, this means consistency, reliability and quality. Whether you want to operate internationally or expand locally. The quality management standards set for the ISO 13485:2016 certification help you to achieve quick time to market. Let Basler assist you with documentation and preparation for the certification of your medical device.













BASLER MED ACE		
Product Group Specifications		
Interface	USB 3.0	GigE
Housing Size [L×W×H]	MED ace U: 29.3 mm×29 mm×29 mm MED ace L: 35.8 mm×40 mm×30 mm	42 mm×29 mm×29 mm
Housing Temperature During Operation	0 °C - 50 °C	0 °C - 50 °C
Typical Weight	80 g	90 g
Lens Mount	C-mount	C-mount
Power Supply	Via USB 3.0 interface	Power over Ethernet (IEEE 802.3af) or 12-24 VDC (+/- 10 %)
Digital I/O	1 opto-isolated input + 1 opto-isolated output + 2 Fast-GPIO (configurable as In/Out)	1 opto-isolated input + 1 opto-isolated output + 1 GPIO (configurable as In/Out)
Synchronization	Via hardware trigger, via software trigger or free-run	Via hardware trigger, via Ethernet connection or free-run
Exposure Control	Via hardware trigger or programmable via the camera API	Via hardware trigger or programmable via the camera API
Conformity	ISO 13485:2016, CE, RoHS, GenICam, USB3 Vision, IP30, UL, FCC Class B, EMV Class B, KC ¹	ISO 13485:2016, CE, RoHS, GenlCam, GigE Vision, IP30, IEEE 802.3af (PoE), UL, FCC Class B, KC
Driver	Basler pylon Camera Software Suite or 3rd party USB3 Vision Software	Basler pylon Camera Software Suite or 3rd party GigE Vision Software
Operating System	Windows, Linux, macOS	Windows, Linux, macOS

 $^{^{1}}$ Only for selected models, please refer to our website baslerweb.com/MEDace for detailed information.

CAMERA MODEL	SENSOR	RESOLUTION [H×VPIXELS]	RESOLUTION [MP]	SENSOR TYPE	SHUTTER	FRAME RATE [FPS]	PIXEL SIZE [µm²]	OPTICAL SIZE
Basler MED ace U USB 3.0								
Basler MED ace 2.3 MP 41 m/c	IMX249	1920×1200	2.3	CMOS	Global	41	5.86×5.86	1/1.2"
Basler MED ace 2.3 MP 164 m/c	IMX174	1920×1200	2.3	CMOS	Global	164	5.86×5.86	1/1.2"
Basler MED ace 5.1 MP 35 m/c	IMX264	2448×2048	5	CMOS	Global	35	3.45×3.45	2/3"
Basler MED ace 5.1 MP 75 m/c	IMX250	2448×2048	5	CMOS	Global	75	3.45×3.45	2/3"
Basler MED ace 6.4 MP 59 m/c	IMX178	3088×2064	6.4	CMOS	Rolling	59	2.4×2.4	1/1.8"
Basler MED ace 20.0 MP 17 m/c	IMX183	5472×3648	20	CMOS	Rolling	17	2.4×2.4	1"
Basier MED ace L USB 3.0								
Basler MED ace 8.9 MP 32 m/c	IMX267	4096×2160	9	CMOS	Global	32	3.45×3.45	1"
Basler MED ace 8.9 MP 42 m/c	IMX255	4096×2160	9	CMOS	Global	42	3.45×3.45	1"
Basler MED ace 12.3 MP 23 m/c	IMX304	4096×3000	12	CMOS	Global	23	3.45×3.45	1.1"
Basler MED ace 12.3 MP 30 m/c	IMX253	4096×3000	12	CMOS	Global	30	3.45×3.45	1.1"
Basler MED ace GigE								
Basler MED ace 5.3 MP 20 m/c	PYTHON 5000	2590×2048	5	CMOS	Global	21	4.8×4.8	1"

Basler MED Feature Sets in Brief



Easy Compliance

Basler produces, distributes and services Basler MED ace cameras according to ISO 13485:2016. In addition, we comply with all relevant standards.



Brilliant Image

You get best quality pictures from the first time you activate the camera because Basler MED ace cameras have optimal wake-up settings, Basler's PGI algorithm and auto-image functions.



Perfect Color

Design the color reproduction of your picture yourself: e.g., by adjusting the settings for hue, saturation, brightness and contrast over the entire picture as well as for individual colors.



Dust Protection

We ensure special cleanliness requirements through the sealing of the sensor room, the separate production of the Basler MED ace in a cleanroom and strict tests for dust and other particles.



Low Light Imaging

Thanks to modern CMOS sensor technology and our mode for long exposure times, you produce best quality images even in low light.



Industrial Excellence

Our tested high quality cameras together with our pylon software package, our extended camera control functions and our individual customer support enable easy camera integration.



High Speed

Global shutter, CMOS sensor technology and USB3 Vision interface technology enable frame rates of up to 164 frames per second with the Basler MED ace.

For more information, please visit baslerweb.com/med-feature-sets

CAMERA	ISO 13485:2016				Control of the contro	\$	SPEED
Basler MED ace 2.3 MP 41 m/c	•	•	•	•	•		
Basler MED ace 2.3 MP 164 m/c	•	•	•	•	•	•	•
Basler MED ace 5.1 MP 35 m/c	•	•	•	•	•		
Basler MED ace 5.1 MP 75 m/c	•	•	•	•	•	•	•
Basler MED ace 5.3 MP 20 m/c	•	•	•	•			
Basler MED ace 8.9 MP 32 m/c	•	•	•	•			
Basler MED ace 8.9 MP 42 m/c	•	•	•	•		•	
Basler MED ace 12.3 MP 23 m/c	•	•	•	•			
Basler MED ace 12.3 MP 30 m/c	•	•	•	•		•	
Basler MED ace 20 MP 17 m/c	•	•	•	•	•		

¹ This MED Feature Set is available for color cameras only.



Basler PowerPack for Microscopy

Highlights

Plug-and-play package for microscopy with all necessary components at hand:

- High-performance microscopy camera with the latest CMOS sensors select between Basler Microscopy ace and Basler Microscopy pulse
- Professional microscopy software for image acquisition and analysis
- Quick Install Guide for quick and easy startup
- Compatible and tested accessories

For more information, please visit

baslerweb.com/powerpack-for-microscopy





BASI ER MICROSCODY ACE & MICROSCODY PUI SE







Basler Microscopy ace

Basler Microscopy pulse

BASLER MICROSCOPT ACE & MICROSCOPT POLSE					
Product Group Specifications					
Interface	USB 3.0				
Housing Size	Microscopy ace (L×W×H): 29.3 mm×29 mm×29 mm, Microscopy pulse (d×L): 38.8 mm×28.2 mm				
Housing Temperature During Operation	0 °C - 50 °C				
Typical Weight	Microscopy ace: 80 g, Microscopy pulse: 60 g				
Lens Mount	Microscopy ace: C-mount, Microscopy pulse: CS-mount				
Exposure Control	Automatic, manual				
Conformity	CE, RoHS, GenlCam, USB3 Vision, UL, FCC Class B, KC¹				
Driver	Basler Microscopy Software, Basler Video Recording Software				
Operating System	Windows 7 Windows 8.1 Windows 10 - 32 bit and 64 bit				

Only for selected models, please refer to our website baslerweb.com/powerpack-for-microscopy for detailed information.

CAMERA MODEL	SENSOR	RESOLUTION [H×V PIXELS]	RESOLUTION [MP]	SENSOR TYPE	SHUTTER	FRAME RATE [FPS]	PIXEL SIZE [μm²]	OPTICAL SIZE
Basler PowerPack for Microscopy wit	h Microscopy ace							
Microscopy ace 1.3 MP 48 color	Sony PREGIUS	1280×1024	1.3	CMOS	Global	48	5.86×5.86	1/1.8"
Microscopy ace 1.3 MP 145 color	ON Semiconductor	1280×1024	1.3	CMOS	Global	145	4.8×4.8	1/2"
Microscopy ace 1.3 MP 200 mono	ON Semiconductor	1280×1024	1.3	CMOS	Global	200	4.8×4.8	1/2"
Microscopy ace 2.3 MP 40 mono/color	Sony PREGIUS	1920×1200	2.3	CMOS	Global	40	5.86×5.86	1/1.2"
Microscopy ace 3.2 MP 55 color	Sony PREGIUS	2048×1536	3.2	CMOS	Global	55	3.45×3.45	1/1.8"
Microscopy ace 5.1 MP 35 mono/color	Sony PREGIUS	2448×2048	5.1	CMOS	Global	35	3.45×3.45	2/3"
Microscopy ace 12.2 MP 15 color	Sony STARVIS	4024×3036	12.2	CMOS	Rolling	15	1.85×1.85	1/1.7"
Basler PowerPack for Microscopy with Microscopy pulse								
Microscopy pulse 1.2 MP 54 color	ON Semiconductor	1280×960	1.2	CMOS	Global	54	3.75×3.75	1/3"
Microscopy pulse 2.0 MP 30 color	ON Semiconductor	1920×1080	2.0	CMOS	Rolling	30	2.2×2.2	1/3.7"
Microscopy pulse 3.3 MP 20 color	ON Semiconductor	2048×1584	3.3	CMOS	Rolling	20	2.2×2.2	1/3"
Microscopy pulse 5.0 MP 14 color	ON Semiconductor	2592×1944	5.0	CMOS	Rolling	14	2.2×2.2	1/2.5"

Basler 3D Cameras

Basler offers 3D solutions based on the Time-of-Flight (ToF) Technology, which are suitable for the mass market and help our customers lower their total system costs and design their 3D applications more efficiently. The biggest benefit of Time-of-Flight Cameras is that they are compact, precise and affordable, yet less complex than other 3D cameras. Beyond this, a time-of-flight camera requires neither contrast nor additional light to work, and can be used on the fly, as objects move past.

Basler blaze

The fully-calibrated Basler blaze 3D camera with integrated optics and GigE interface uses the time-of-flight principle to capture scenes and objects at a glance, generating 2D and 3D data with a multipart image from distance, intensity and confidence maps in real time. Elimination of moving components means robustness and stability for a variety of applications such as robotics, industrial automation, logistics and medicine. With integrated Sony DepthSense™ sensor technology the Basler blaze makes 3D measurements more precise, accurate and faster.

Highlights

- Top-class precision by Sony DepthSense™ IMX556 sensor and advanced laser technology (940 nm VCSEL)
- Precise, millimeter-accurate optical measurement with the time-of-flight method
- Real-time streaming of 3D point clouds and grayscale images with 30 frames per second
- Daylight robust & independent of ambient light
- IP67 protection and shock-proof for stable results under difficult conditions



For more information, please visit baslerweb.com/blaze





CAMERA MODEL			
Basier blaze-101			
Sensor	Sony DepthSense™ IMX556		
Resolution	640×480 @ 30 fps		
Interface	GigE Vision, GenlCam		
Field of View	67°×51°		
Range	0 m - 10 m		
Accuracy (typical)	±5 mm (0.5-5.5 m)		
Housing Size	100 mm×81 mm×68 mm		
Conformity	CE, FCC, RoHS, REACH, IP67, Laser Class 1 IEC60805-1:2014		
Third-Party Support	Isaac, OpenCV, HALCON, MIL, Point Cloud Library (PCL), ROS		

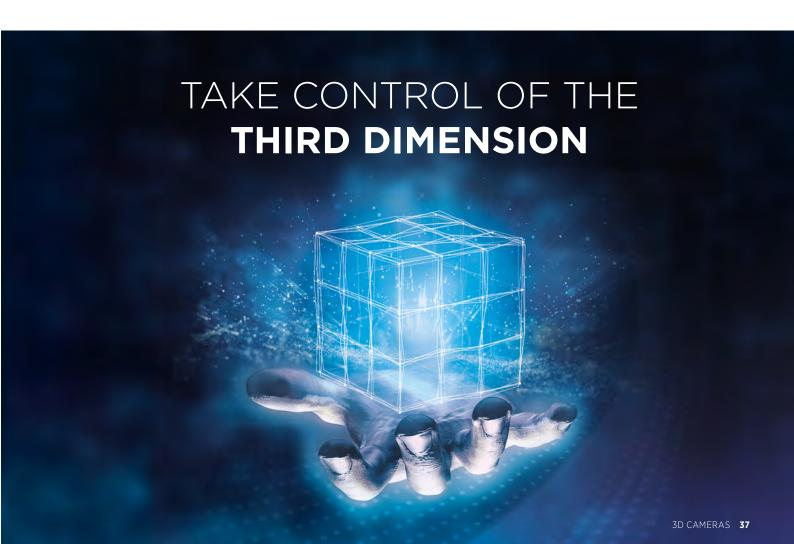


Basler ToF Camera

Basler's ToF Camera with standard machine vision interface and high resolution makes 3D shape and volume measurement applications quick and easy.



CAMERA MODEL	
tof640-20gm_850nm	
Sensor	Panasonic MN34902
Resolution	640×480 @ 20 fps
Interface	GigE Vision, GenlCam
Field of View	57° × 43°
Range	0 m - 13 m
Accuracy (typical)	±10 mm (0.5-5.8 m)
Housing Size	142 mm×62 mm×69 mm
Conformity	CE, FCC, RoHS, REACH, IP30, Eye safety RG1 IEC62471:2009
Third-Party Support	OpenCV, HALCON, MIL, Point Cloud Library (PCL), ROS



Basler Lenses Give Vision Applications the Required Sharpness

Lenses depict the captured light on a camera's sensor. Combined with a camera and lighting, they are instrumental in determining the image quality. In the worst case, choosing the wrong lens can result in an irretrievable loss in image quality.

When choosing the right lens, the balance between the required imaging performance, i.e. high resolution with optical image quality, and price is of real interest. A very good imaging performance saves processing time in the further image analysis software and in many cases makes the analysis of even finest structures possible in the first place. If a basic imaging performance and average optical errors are acceptable or if these errors can actually be corrected through image processing, cost-efficient lenses are a better choice.

Whether there are high standards in terms of image quality or a focus on lower costs due to competitive pressure. Basler offers two product lines for both scenarios. The Standard product line stands for the best price/performance ratio and offers good basic performance. The Premium product line offers optimal imaging quality with much higher optical resolution but without neglecting the cost factor.

Both product lines support popular image circles of sensors available in Basler cameras, from 1/2.5" to 1.1", as well as all common focal lengths. The lenses are equipped with

a C-mount and can also be conveniently used with CS-mount cameras with the help of an adapter.

For more information, please visit baslerweb.com/basler-lenses









Highlights of the Basler Standard Lenses

- Excellent price/performance ratio
- Solid basic performance
- Suitable for simple vision applications and price-sensitive systems
- Ideal for fast cameras with a low resolution



Highlights of the Basler Premium Lenses

- Designed and tested for the most demanding applications
- Best quality: very high resolution, low distortion, low vignetting
- Optimal for cameras with very high resolutions for the analysis of the smallest structures
- Still cost-optimized



Need Help Selecting the Right Lens for Your Application?

Find the right lens for your Basler camera! Several suitable lenses for your application are suggested to you based on data such as focal length, angle of view, working distance or object size. Test our convenient Lens Selector: baslerweb.com/lens-selector



BASLER LENS	MAXIMUM IMAGE CIRCLE	RESOLUTION [MP]	FOCAL LENGTH [mm]	MOUNT	MAXIMUM RELATIVE APERTURE
Basler Premium Lenses					
Basler Lens C125-0418-5M-P	1/2.5" (7.3 mm)	5	4 mm	C-mount	1:1.8
Basler Lens C125-0618-5M-P	1/2.5" (7.3 mm)	5	6 mm	C-mount	1:1.8
Basler Lens C125-0818-5M-P	1/2.5" (7.3 mm)	5	8 mm	C-mount	1:1.8
Basler Lens C125-1218-5M-P	1/2.5" (7.3 mm)	5	12 mm	C-mount	1:1.8
Basler Lens C125-1620-5M-P	1/2.5" (7.3 mm)	5	16 mm	C-mount	1:2.0
Basler Lens C125-2522-5M-P	1/2.5" (7.3 mm)	5	25 mm	C-mount	1:2.2
Basler Lens C23-0824-5M-P	2/3" (11 mm)	5	8 mm	C-mount	1:2.4
Basler Lens C23-1224-5M-P	2/3" (11 mm)	5	12 mm	C-mount	1:2.4
Basler Lens C23-1618-5M-P	2/3" (11 mm)	5	16 mm	C-mount	1:1.8
Basler Lens C23-2518-5M-P	2/3" (11 mm)	5	25 mm	C-mount	1:1.8
Basler Lens C23-3518-5M-P	2/3" (11 mm)	5	35 mm	C-mount	1:1.8
Basler Lens C23-5028-5M-P	2/3" (11 mm)	5	50 mm	C-mount	1:2.8
Basler Lens C11-0824-12M-P	1.1" (17.5 mm)	12	8.5 mm	C-mount	1:2.4
Basler Lens C11-1220-12M-P	1.1" (17.5 mm)	12	12 mm	C-mount	1:2.0
Basler Lens C11-1620-12M-P	1.1" (17.5 mm)	12	16 mm	C-mount	1:2.0
Basler Lens C11-2520-12M-P	1.1" (17.5 mm)	12	25 mm	C-mount	1:2.0
Basler Lens C11-3520-12M-P	1.1" (17.5 mm)	12	35 mm	C-mount	1:2.0
Basler Lens C11-5020-12M-P	1.1" (17.5 mm)	12	50 mm	C-mount	1:2.0
Basier Standard Lenses					
Basler Lens C23-0816-2M-S	2/3" (11 mm)	2	8.6 mm	C-mount	1:1.6
Basler Lens C23-1216-2M-S	2/3" (11 mm)	2	12 mm	C-mount	1:1.6
Basler Lens C23-1616-2M-S	2/3" (11 mm)	2	16 mm	C-mount	1:1.6
Basler Lens C23-2518-2M-S	2/3" (11 mm)	2	25 mm	C-mount	1:1.8
Basler Lens C23-3520-2M-S	2/3" (11 mm)	2	35 mm	C-mount	1:2.0
Basler Lens C23-5026-2M-S	2/3" (11 mm)	2	50 mm	C-mount	1:2.6
Basler Lens C10-0814-2M-S	1" (16 mm)	2	8 mm	C-mount	1:1.4
Basler Lens C10-1214-2M-S	1" (16 mm)	2	12.5 mm	C-mount	1:1.4
Basler Lens C10-1614-3M-S	1" (16 mm)	3	16 mm	C-mount	1:1.4
Basler Lens C10-2514-3M-S	1" (16 mm)	3	25 mm	C-mount	1:1.4
Basler Lens C10-3514-8M-S	1" (16 mm)	8	35 mm	C-mount	1:1.4
Basler Lens C10-5014-2M-S	1" (16 mm)	2	50 mm	C-mount	1:1.4

Basler SLP. Let Your Vision Shine.

Lighting plays a major role in a vision system as it provides the light that, in conjunction with other vision components such as cameras and lenses, ensures the best possible and repeatable image quality in a wide range of applications. With our new Basler SLP camera feature, we offer high quality lighting equipment that is perfectly matched to our most popular camera models and greatly simplifies the set-up and operation of your image processing system.

Reduced Complexity. Simplified Setup. Smooth Operation.

Basler's unique SLP camera feature will help you save valuable time thanks to the perfect and fully automatic synchronization of camera and lighting. Control your lighting via one single software interface, the pylon Camera Software Suite. Simplify the setup for you vision application, get easy access to the popular strobing and overdrive functions and ensure a smooth operation with Basler SLP You can choose between two solutions

Highlights

SLP feature is embedded in pylon Camera **Software Suite**

- One interface only
- Easy operation

Direct communication between camera and light

- Synchronization of the camera and lighting is fully automatic
- Time savings


Simplified strobing & overdrive

- Longer lifetime or more light intensity achievable even for non-expert users
- Material cost savings realizable for all

For more information, please visit baslerweb.com/lighting



FLEXIBLE SOLUTION

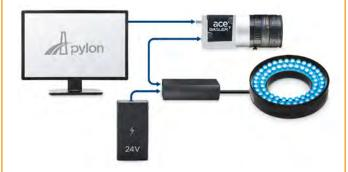


Basler SLP Controller

Easy access to the SLP feature without limiting lighting choices.

- Compatible with most machine vision LED lightings
- Choose the lighting which suits your specific needs
- Remain flexible

EASY SOLUTION



Basler Camera Light Series

Basler's carefully selected Camera Lights are equipped with an integrated SLP controller for an quick and easy access to the SLP feature.

- Preconfigured hardware components
- Everything fits together
- Easy plugging



BASLER SLP CONTROLLER

Basier SLP Strobe Controller 121040

Lighting modes	Continuous; Strobe incl. overdrive mode		
Output voltage range	1.5V - 40V		
Pulse width	50μs - 5ms		
Pulse step size	10μs		
Max. frequency	200 Hz		
Housing Size [L×W×H]	89 mm×60 mm×43,5 mm		
Conformity	RoHS; CE; FCC		



BASLER CAMERA LIGHT SERIES

	Ring Light	Bar Light	Back Light	Flood Light		
LED Color	Red, White, Blue	Red, White, Blue	Red, White, Blue	Red, White, Blue		
Dimensions	50, 70, 90 mm - OD	100, 150, 200 mm	60×60 mm 120×120 mm	255 mm		
Input voltage	24 VDC (+/-10%)					
Lighting modes	Continuous; Strobe incl. overdrive mode					
Pulse width	50 μs - 100 ms					
Pulse step size	10 μs					
Conformity	Lighting: CE, RoHS, IEC 62471 Compliant Product Controller: CE: EN61000-6-2, EN61000-6-4					

LET THERE BE LIGHT. WHENEVER YOU NEED IT. CAMERA AND LIGHT - EASILY SYNCED WITH BASLER SLP.



Frame Grabber Portfolio - High Performance, Reliable and Flexible

Frame grabbers are the control center for robust high-speed image acquisition and processing in real time on FPGAs including image pre-processing, which minimizes the CPU load. Paired with graphic FPGA programming (VisualApplets), software and appropriate components, our frame grabbers play a vital role in the success of your individual image processing project.

Frame Grabbers and Accessories



Select the right board for your image processing task from one of the most extensive frame grabber ranges in the market.

The boards excel with robust image capture, image pre-processing, minimal latencies and top speeds for all conventional camera interfaces.

We realize solutions in the field of real-time image processing and industrial use. Frame grabbers have powerful FPGA processors to integrate high-quality image preprocessing functions into the firmware (A series).

For programmable frame grabbers (V series), further FPGA resources and larger memory expansion are available for carrying out even complex image processing directly on the frame grabber without loading the CPU. Our extension products offer new opportunities for building new system solutions, and include signal processing boards, image data replicators, image processing library and many more.

VisualApplets



VisualApplets is a highly intuitive tool for graphically programming FPGA processors of image processing hardware, such as frame grabbers, industrial cameras and image processing devices, to realize completely individual image processing alongside standard applications. This solution has been implemented in a variety of fields for numerous industrial applications.

The approach to FPGA programming using data flow models on a GUI makes it easy for hard- as well as software developers and application engineers to intuitively generate applet designs for complex image processing tasks in short order - even with no hardware programming proficiency. All programmed applications are executed on the FPGA in real time.

VisualApplets also provides extension packets consisting of Expert, Embedder, Libraries and Protection functionalities.

Frame Grabber Highlights

- High-performance image acquisition cards for all conventional camera interfaces
- High data rates, bandwidths and resolutions are possible
- Minimal latencies through image processing in real time
- Variant signal controls between frame grabber and surrounding (cameras, lighting, encoder ...)
- No CPU load thanks to effective image pre-processing

VisualApplets Highlights

- Easily create complex applications for FPGAs through graphic dataflow models without hardware programming
- Utilize the image processing library with over 200 operators
- Create own libraries for frequently used image processing steps or import them from existing hardware code
- Protection for your competitive advantage is already built in

For more information and a full model overview, please visit baslerweb.com/framegrabbers





FRAME GRABBER	CAMERA IF	CONNECTORS	MAX. DATA IN	FPGA PROGRAM- MING	PC BUS IF	RESOLUTION A:AR- EA, L:LINE
GigE Vision						
mEIV AQ4-GE	GigE Vision	4x RJ45	4×125 MB/s	configurable	PCle x4 (Gen 1)	A:8kx8k, L:16k
mEIV AQ4-GPoE	GigE Vision	4x RJ45	4×125 MB/s	configurable	PCIe x4 (Gen 1)	A:8kx8k, L:16k
mEIV VQ4-GE	GigE Vision	4x RJ45	4×125 MB/s	programmable	PCIe x4 (Gen 1)	A:64kx64k, L:64k
mEIV VQ4-GPoE	GigE Vision	4x RJ45	4×125 MB/s	programmable	PCIe x4 (Gen 1)	A:64kx64k, L:64k
CoaXPress						
mE5 ironman AQ8-CXP6D	CoaXPress 1.1	4x DIN 1.0/2.3	4×6,25 Gb/s	configurable	PCIe x8 (Gen 2)	A:16kx64k, L:16k
mE5 ironman VQ8-CXP6D	CoaXPress 1.1	4x DIN 1.0/2.3	4×6,25 Gb/s	programmable	PCle x8 (Gen 2)	A:64kx64k, L:64k
mE5 marathon ACX-SP	CoaXPress 1.1.1	1x DIN 1.0/2.3	1×6,25 Gb/s	configurable	PCIe x4 (Gen 2)	A:16kx64k, L:32k
mE5 marathon ACX-DP	CoaXPress 1.1.1	2x DIN 1.0/2.3	2×6,25 Gb/s	configurable	PCIe x4 (Gen 2)	A:16kx64k, L:32k
mE5 marathon ACX-QP	CoaXPress 1.1.1	4x DIN 1.0/2.3	4×6,25 Gb/s	configurable	PCIe x4 (Gen 2)	A:16kx64k, L:32k
mE5 marathon VCX-QP	CoaXPress 1.1.1	4x DIN 1.0/2.3	4×6,25 Gb/s	programmable	PCIe x4 (Gen 2)	A:64kx64k, L:64k
Camera Link HS						
mE5 marathon AF2	Camera Link HS	2x SFP+	2×10 Gb/s	configurable	PCIe x4 (Gen 2)	A:32kx64k, L:16k
mE5 marathon VF2	Camera Link HS	2x SFP+	2×10 Gb/s	programmable	PCIe x4 (Gen 2)	A:64kx64k, L:64k
Camera Link						
mE5 ironman AD8-PoCL	Camera Link 2.0	2x MDR26	850 MB/s	configurable	PCle x8 (Gen 2)	A:16kx64k, L:16k
mE5 ironman VD8-PoCL	Camera Link 2.0	2x MDR26	850 MB/s	programmable	PCIe x8 (Gen 2)	A:64kx64k, L:64k
mE5 marathon ACL	Camera Link 2.0	2x SDR26 (miniCL)	850 MB/s	configurable	PCIe x4 (Gen 2)	A:16kx64k, L:16-52k
mE5 marathon VCL	Camera Link 2.0	2x SDR26 (miniCL)	850 MB/s	programmable	PCIe x4 (Gen 2)	A:64kx64k, L:64k
mE5 marathon VCLx	Camera Link 2.0	2x SDR26 (miniCL)	850 MB/s	programmable	PCIe x4 (Gen 2)	A:64kx64k, L:64k
mE5 marathon deepVCL	Camera Link 2.0	2x SDR26 (miniCL)	850 MB/s	programmable	PCle x4 (Gen 2)	A:64kx64k, L:64k

We maintain a worldwide network of subsidiaries, offices and distributors to ensure that Basler customers always have a knowledgeable contact person in their area.

Europe, Middle East, Africa

Basler AG Headquarters Germany, Ahrensburg Tel. +49 4102 463 500

sales.europe@baslerweb.com

2. Basler Office Benelux Cor Valk

Tel. +31 6 83 99 20 56 cor.valk@baslerweb.com

3. Basler Office UK & IRL Mark Williams

Tel. +44 7868 844 808 mark.williams@baslerweb.com

4. Basler Office RU, BY & UA Victor Egorov

Tel. +7 916 813 39 83 victor.egorov@baslerweb.com

5. Basler Office PL, CZ & SK Michal Wasilewski

Tel. +48 504 990 494 michal.wasilewski@baslerweb.com

6. Basler Office FRA Vincent Prevost

Tel. +33 632 306 534 vincent.prevost@baslerweb.com

North, Middle, South America

Basler, Inc. USA Exton (Subsidiary)

Tel. +1 610 280 0171 sales.usa@baslerweb.com

Asia-Pacific

sales.asia@baslerweb.com

Basler Asia Pte Ltd. Singapore (Subsidiary) Tel. +65 6367 1355

Basler Vision Technologies Taiwan Inc. (Subsidiary) Tel. +886 3558 3955

10. Basler Vision Technology (Beijing) Co., Ltd. (Subsidiary)

Tel. +86 010 6295 2828

11. Basler Vision Technology (Beijing) Co., Ltd. Shanghai Office

Tel. +86 021 6163 3892/3

12. Basler Vision Technology (Beijing) Co., Ltd. Shenzhen Office

Tel. +86 0755 8282 4786

16. Basler Korea Inc. Seoul (Subsidiary) Tel. +82 31 714 3114

17. Basler Japan KK Tokyo (Subsidiary) Tel. +81 3 6402 4350









Basler AG Germany, Headquarters

Tel. +49 4102 463 500 sales.europe@baslerweb.com Basler, Inc. USA

Tel. +1 610 280 0171 sales.usa@baslerweb.com Basler Asia Pte Ltd. Singapore

Tel. +65 6367 1355 sales.asia@baslerweb.com

